

Neat, Safe, Durable Installations

North NJ: 201-473-4444 Central NJ: 609-445-4444

Call either number (they both go to the same office)



16' x 7' Garage Door Catalog

This catalog contains pricing for our favorite garage door options from the top garage door manufacturers in America, including Clopay, CHI and Amarr.

All Pricing in This Catalog Includes:

- 1 Equipment the equipment listed and related installation materials
- 2 Installation a neat, safe, durable, professional installation under standard conditions
- 3 New Tracks and Hardware including new springs, rollers, pulleys, cables, etc
- 4 Heavy Duty Hardware no cheap plastic rollers, no light gauge hinges on 3-layer+ doors
- 5 Vinyl Trim new vinyl weather-stripping around the top and sides of doors
- 6 Removal and Disposal we take down and cart away your old equipment
- 7 Top Section Reinforcement to properly secure a new or existing opener to new door
- 8 Interior Side Lock to lock your door in case of emergency
- 9 Sales Tax with a signed NJ ST-8 form, we don't neeed to collect any sales tax!

Pricing In This Catalog is For These Quantities and Options:

Door Qty	Size of Door	Opener Qty	Opener Model	Payment Method
1	16' x 7'	1	87504	Cash, Check, ACH

These Are Your Openers and Extras Prices

	•	Each	Subtotal
1	Liftmaster 87504 belt-drive opener w/ camera, battery backup, LED lights,	\$745	\$745
	1 outside number pad (each) and 2 remote controls (each)		
	Total Added Price for Openers, Extras	ŚŻ	745

Pricing in This Catalog Represents Our Best Attempt to Give 100% Accurate, All-In Pricing

But spec's and prices are subject to change. Some issues, such as extra low ceilings might increase your cost. We'll lock down pricing with an accurate, complete estimate after visiting your house to measure and inspect.



6.5-18.4

Call either number (they both go to the same office)

Clopay Premium Series Garage Doors

3-Layer (Steel + Insulation + Steel) Raised Panel Doors

Most (maybe 85%) of the houses in NJ have steel raised panel doors. Clopay Premium Series steel raised panel doors are strong, durable, 3-layer doors and come with their "elegant" panel design - the nicest-looking on the market. When you get them with upgraded hardware (not big-box-store hardware!) these doors are the best in class. Choose short or long panel - no difference in price.



16' x 7' Pricing with Decorative Insert Series Windows*

Door	Description	Installed	Subto	otal	Openers,	Total Job
Model	Description	Door Price	(Price	x 1)	Extras	Price
4050	1-3/8" thick, polystyrene insulation, r-value = 6.5	\$3,125	\$3,1	25	\$745	\$3,870
4300	2" thick, polystyrene insulation, r-value = 9.0	\$3,225	\$3,2	25	\$745	\$3,970
9130	1-3/8" thick, polyurethane insulation r-value = 12.9	\$3,550	\$3,5	50	\$745	\$4,295
9200	2" thick, polyurethane, r-value = 18.4	\$3,750	\$3,7	50	\$745	\$4,495
Long papel doors have different model numbers. Prices do not change Total Job Price						

Long panel doors have different model numbers. Prices do not change.

Sample Looks (Clopay Premium Series w/ Decorative Insert Series Windows):



Short Panel w/ Charleston 508

Short Panel w/ Colonial 509

Short Panel w/ Prairie 510



Call either number (they both go to the same office)

Sample Looks (Clopay Premium w/ Decorative Insert Series Windows, Continued):

<	\geq	

Short Panel w/ Sunset 603

Long Panel w/ Stockton 612

Long Panel w/ Prairie 610

]	

Short Panel w/ Charleston 608

Short Panel w/ Sunset 503

Long Panel w/ Madison Arch 613

For more design options, visit:

www.doorsdoneright.net/raised-panel-door-looks/

Questions about r-values? Visit:

www.doorsdoneright.net/r

Questions about 1-layer, 2-layer and 3-layer doors? Visit:

www.doorsdoneright.net/layers

To See What These Doors Look Like in Real Life, Visit:

www.doorsdoneright.net/installs

Interested in a different opener or adding one? Visit:

The last page of this catalog, or: www.doorsdoneright.net/new-garage-door-openers/

For even more information, visit:

www.doorsdoneright.net/faqs/




Call either number (they both go to the same office)

16' x 7' Pricing without Windows (Solid Door)

Door	Description	Per	Subtotal	Openers,	Total Job
Model	Description	Door	(Price x 1)	Extras	Price
4050	1-3/8" thick, polystyrene insulation, r-value = 6.5	\$2,600	\$2,600	\$745	\$3,345
4300	2" thick, polystyrene insulation, r-value = 9.0	\$2,750	\$2,750	\$745	\$3 <i>,</i> 495
9130	1-3/8" thick, polyurethane insulation, r-value = 12.9	\$2,750	\$2,750	\$745	\$3,495
9200	2" thick, polyurethane, r-value = 18.4	\$3,000	\$3,000	\$745	\$3,745
Long panel doors have different model numbers. Prices do not change. Total Job Price ^					ce ^

doors have different model numbers. Prices do not cha

Sample Looks (Clopay Premium Series - No Windows):



Short Panel - No Windows

Long Panel - No Windows

16' x 7' Pricing w/ Architectural Series (Larger, Richer-Looking) Windows*

Door	Description	Per	Subtotal	Openers,	Total Job
Model	Description	Door	(Price x 1)	Extras	Price
4300	2" thick, polystyrene insulation, r-value = 9.0	\$3,800	\$3 <i>,</i> 800	\$745	\$4,545
9130	1/3/8" thick, polyurethane insulation, r-value = 12.9	\$3,950	\$3 <i>,</i> 950	\$745	\$4 <i>,</i> 695
9200	2" thick, polyurethane, r-value = 18.4	\$4,200	\$4,200	\$745	\$4,945
Long panel doors have different model numbers. Prices do not change. Total Job Price ^				ce ^	

Sample Looks (Clopay Premium Series w/ Architectural Series Windows):

Long Panel - Long w/ Square Grilles

Short Panel - Arch2 w/ Grilles

Long Panel - Arch1 w/ Grilles

For more design options, visit:

http://www.doorsdoneright.net/raised-panel-door-looks/

Neat, Safe, Durable Installations

North NJ: 201-473-4444 Central NJ: 609-445-4444

Call either number (they both go to the same office)



*Premium finishes, which cost more. Not all colors available in all models. UG = Ultragrain woodtone.

Additional Cost to Base Price for Premium Finishes - Ultragrain and Black - Per Door

\$750

Additional Resources





We Carry All Major Manufacturers



And lots of smaller ones, too!

Premium Series Brochure

Ultragram Brochure

Premium Series: https://literature.clopay.com/pdf_files/RSDR-PREM3LAYERSS-13.pdf Ultragrain: https://literature.clopay.com/pdf_files/RSDR-ULTRAGRAIN-08.pdf

For more design options, visit:

http://www.doorsdoneright.net/raised-panel-door-looks/

Questions about r-values? Visit:

www.doorsdoneright.net/r

Questions about 1-layer, 2-layer and 3-layer doors? Visit:

www.doorsdoneright.net/layers

To See What These Doors Look Like in Real Life, Visit:

www.doorsdoneright.net/installs

Interested in a different opener or adding one? Visit:

The last page of this catalog, or: www.doorsdoneright.net/new-garage-door-openers/



Call either number (they both go to the same office)

CHI Brand Builder-Grade Doors

1-Layer (Steel) and 2-Layer (Steel + Insulation) Garage Doors

0.0-7.94

When it comes to 1-layer (steel) and 2-layer (steel + insulation) raised panel garage doors, we think CHI is bestin-class. A nice panel design, quality finish and overall great manufacturing make these doors a great choice for a detached garage, a house flip, or to keep costs extra low. 1- and 2-layer doors are not as tough or quiet as 3layer doors, but they should do the job, even over the long term.



16' x 7' Pricing with Windows and Designer Inserts

Door	Description	Installed	Subt	otal	Openers,	Total Job
Model	Description	Door Price	(Price	e x 1)	Extras	Price
2250*	2" thick, non-insulated, r-value = 0.0	\$2,525	\$2,5	525	\$745	\$3,270
2251*	2" thick, 2-layer w/ vinyl back, r-value = 7.94	\$2,950	\$2,9	950	\$745	\$3,695
*Long p	*Long panel doors have different model numbers. Prices do not change.				Total Job Pri	ce ^

16' x 7' Pricing without Windows

Door Model	Description	Per Door	Subto (Price >		Openers, Extras	Total Job Price
2250*	2" thick, non-insulated, r-value = 0.0	\$2,050	\$2,05	50	\$745	\$2,795
2251*	2" thick, 2-layer w/ vinyl back, r-value = 7.94	\$2,375	\$2,37	75	\$745	\$3 <i>,</i> 120
*Long p	*Long panel doors have different model numbers. Prices do not change.				Total Job Prid	ce ^






Call either number (they both go to the same office)

CHI Panel Options

	Short	Pan	el				L	c
]			
1	 	6		_	_	ſ		_

Long Panel

CHI Window Options



Sherwood



Call either number (they both go to the same office)

Clopay 3-Layer Gallery Collection Garage Doors

3-Layer (Steel + Insulation + Steel) Carriage House Doors

These 3-layer carriage-house-style doors might look like they open out, but they are upward-acting, like standard doors. The designs are stamped into the steel, keeping them reasonably priced. Gallery Collection doors come with larger windows than doors in the same range from CHI and Amarr, so they're our #1 choice for stamped steel carriage house doors in standard colors. When you buy them with upgraded hardware (not big-box-store hardware!) these are top quality, no-maintenance, very durable, highly attractive doors.



16' x 7' Pricing with Clear DSB Windows in Standard Colors*

Door	Description	Installed	Subtotal	Openers,	Total Job	
Model	Description	Door Price	(Price x 1)	Extras	Price	
GD1SP	1-3/8" thick, polystyrene insulation, r-value = 6.5	\$3,575	\$3,575	\$745	\$4,320	
GD2SP	2" thick, polystyrene insulation, r-value = 9.0	\$3,675	\$3,675	\$745	\$4,420	
GD1SU	1-3/8" thick, polyurethane insulation, r-value = 12.9	\$4,025	\$4,025	\$745	\$4,770	
GD2SU	2" thick, polyurethane insulation, r-value = 18.4	\$4,225	\$4,225	\$745	\$4,970	
Long na	and hand doors have different model numbers. Prices do not change Total Job Price					

Long panel doors have different model numbers. Prices do not change.

Clopay 3-Layer Gallery Collection Sample Looks



Long w/ Square Grilles Windows

Arch1 w/ Grilles Windows

Short w/ Square Grilles Windows



Call either number (they both go to the same office)

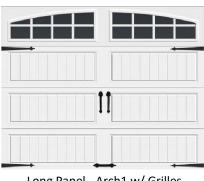
Clopay 3-Layer Gallery Collection Sample Looks, Continued



Short Panel in Almond - No Windows*



Long Panel - Arch2 w/ Grilles



Long Panel - Arch1 w/ Grilles



Long Panel in Desert Tan*



Long w/ Square Grilles Windows



Wrought Iron Windows (Cost More)

For more design options, visit:

www.doorsdoneright.net/cg

*These doors cost less without windows

NEW! Clopay Brand Bridgeport Recessed Panel Doors



Narrow Panel - Arch2 w/ Grilles



Narrow Panel - Long w/ Square Grilles

Extended Panel - Arch1 Vertical Grilles

lindows in Standard Colors*

16' x 7' Pricing with Clear DSB Windows in Standard Colors*

Door	Description	Installed	Subtotal	Openers,	Total Job
Model	del		(Price x 1)	Extras	Price
BD1NU	1-3/8" thick, polyurethane insulation, r-value = 12.9	\$4,025	\$4 <i>,</i> 025	\$745	\$4,770
BD2NU	2" thick, polyurethane insulation, r-value = 18.4	\$4,225	\$4,225	\$745	\$4 <i>,</i> 970
Long par	nel doors have different model numbers. Prices do not	change.	1	Total Job Pri	ce ^



Call either number (they both go to the same office)

Amarr Brand Hillcrest Value Stamped Steel Carriage Doors

1-, 2- and 3-Layer (Steel + Insulation + Steel) Carriage Doors

0.0-9.05

These 3-layer carriage-house-style doors might look like they open out, but they are upward-acting, like standard doors. The designs are stamped into the steel, keeping them reasonably priced. <u>The windows in this</u> <u>line are smaller than similar models from Clopay and CHI, which negatively impacts the overall look in our</u> <u>opinion, but Amarr does have some really great panel designs that no one else has.</u> Buy them from us with upgraded hardware - not big-box-store hardware!



16' x 7' Pricing with Clear Windows in Any Standard Color

Door	Description	Installed	Subtotal	Openers,	Total Job
Model	Description	Door Price	(Price x 1)	Extras	Price
HC1000	1-Layer, non-insulated, r-value = 0	\$2,650	\$2,650	\$745	\$3,395
HC2000	2-layer, polystyrene (no steel backer), r-value = 6.64	\$3,075	\$3 <i>,</i> 075	\$745	\$3,820
HC3138	3-layer, 1-3/8" thick, polystyrene, r-value = 6.48	\$3,325	\$3,325	\$745	\$4,070
HC3000	3-layer, 2" thick, polystyrene, r-value = 9.05	\$3,400	\$3,400	\$745	\$4,145
	nodel names: Hillcrest 1000 Hillcrest 2000 Hillcrest 31	38 Hillcrest	3000 1	Total Joh Pri	

Actual model names: Hillcrest 1000, Hillcrest 2000, Hillcrest 3138, Hillcrest 3000

Amarr Brand Hillcrest Doors w/ Windows Sample Looks







Short Beadboard | Moonlite Windows

Long Beadboard | Stockton Windows

Recessed Panel | Thames Windows



North NJ: 201-473-4444

Central NJ: 609-445-4444

Call either number (they both go to the same office)

Amarr Brand Hillcrest Doors w/ Windows Sample Looks, Continued





Short Beadboard | Stockton Windows





Long Beadboard | Cascade Windows



Long Beadboard | Waterford Windows

Recessed Panel | Cascade Windows

Recessed Panel | Arched Thames

Panel and window designs can be mixed and matched. For more info, visit www.doorsdoneright.net/hillcrest

16' x 7' Pricing Without Windows in Any Standard Color

Door	Description	Installed	Subtotal	Openers,	Total Job
Model	Description	Door Price	(Price x 1)	Extras	Price
HC1000	1-Layer, non-insulated, r-value = 0	\$2,200	\$2,200	\$745	\$2,945
HC2000	2-layer, polystyrene (no steel backer), r-value = 6.64	\$2,525	\$2 <i>,</i> 525	\$745	\$3,270
HC3138	3-layer, 1-3/8" thick, polystyrene, r-value = 6.48	\$2,850	\$2,850	\$745	\$3,595
HC3000	3-layer, 2" thick, polystyrene, r-value = 9.05	\$2,925	\$2,925	\$745	\$3,670
Actual n	nodel names: Hillcrest 1000, Hillcrest 2000, Hillcrest 31	38 Hillcrest	3000	Total Joh Pri	

Actual model names: Hillcrest 1000, Hillcrest 2000, Hillcrest 3138, Hillcrest 3000

Amarr Brand Hillcrest Doors Without Windows Sample Looks



Recessed Panel | Solid Top Section





Short Beadboard | Solid Top Section

Long Beadboard | Solid Top Section



Call either number (they both go to the same office)

Amarr Brand Classica Stamped Steel Carriage Doors

1-, 2- and 3-Layer (Steel + Insulation + Steel) Carriage Doors

0.0-13.35

Amarr's line of Classica brand doors come in a variety of panel designs that other brands just don't do. From raised or recessed panels to "double XX" and "A" designs, these doors look incredibly nice, even if they are of average quality. These doors also come in 3 sections for most common heights, allowing them to do much larger windows. Our recommendation: if you love the design, a small sacrifice in quality is probably worth it.



16' x 7' Pricing On Amarr 1-, 2-, and 3-Layer Classica Doors

Door	Description	Installed	Subtotal	Openers,	Total Job
Model	Description	Door Price	(Price x 1)	Extras	Price
C1000	1-Layer, non-insulated, r-value = 0	\$3,975	\$3,975	\$745	\$4,720
C2000	2-layer, polystyrene (no steel backer), r-value = 6.64	\$4,525	\$4,525	\$745	\$5,270
C3000	3-layer, 2" thick, polyurethane, r-value = 13.35	\$5,825	\$5,825	\$745	\$6,570
Actual n	adal numbers are Classica 1000. Classica 2000. Classic	2000		lotal Joh Pri	\sim

Actual model numbers are Classica 1000, Classica 2000, Classica 3000.

Amarr Classica 3000, Classica 2000 and Classica 1000 Sample Looks



Santiago w/ Madeira Windows





Lucern w/ Seine Windows

Bordeaux w/ Thames Windows



Call either number (they both go to the same office)

Amarr Classica 3000, Classica 2000 and Classica 1000 Sample Looks, Continued



Northampton w/ Madeira Windows



Bordeaux w/ Seine Windows



Lucern w/ Madeira Windows



Lucern w/ Danube Windows



Cortona w/ Seine Windows





Santiago w/ Seine Windows



Cortona w/ Danube Windows



Northampton w/ Rhine Windows



Lucern w/ Thames Windows For More Design Options, Visit:



Northampton w/ Solid Arch Top* *These doors http://www.doorsdoneright.net/classica/

*These doors cost less without windows



Call either number (they both go to the same office)

Clopay 3-Layer Gallery Collection w/ Ultragrain Finish

3-Layer (Steel + Insulation + Steel) Carriage House Doors

6.5-18.4

The beauty of stained wood without the upkeep. Clopay's Ultra-Grain[®] paint finish delivers the best of both worlds: the realistic look of natural wood with the low maintenance and energy efficiency of insulated steel. Unlike real wood, it's UV-resistant and impervious to moisture and won't fade, rot, split, shrink or crack, saving you and the environment material, energy and resources necessary to maintain or replace door components.



16' x 7' Pricing with Clear DSB Windows and Ultragrain Finish*

Door	Description	Per Door	Subtotal	Openers,	Total Job
Model	Description	Per Door	(Price x 1)	Extras	Price
GD1SP	1-3/8" thick, polystyrene insulation, r-value = 6.5	\$4,325	\$4,325	\$745	\$5,070
GD2SP	2" thick, polystyrene insulation, r-value = 9.0	\$4,425	\$4 , 425	\$745	\$5,170
GD1SU	1-3/8" thick, polyurethane insulation, r-value = 12.9	\$4,775	\$4,775	\$745	\$5,520
GD2SU	2" thick, polyurethane insulation, r-value = 18.4	\$4 <i>,</i> 975	\$4,975	\$745	\$5,720
Long na	nel doors have different model numbers. Prices do not	change		Total Joh Pri	

Long panel doors have different model numbers. Prices do not change.

Clopay 3-Layer Gallery Collection Sample Looks







Medium Finish

Dark Oak

Walnut Oak



Call either number (they both go to the same office)

CHI Carriage House Doors w/ Accents Woodtones

3-Layer (Steel + Insulation + Steel) Stamped Carriage House

9.65-16.55

These 3-layer carriage-house-style doors might look like they open out, but they are upward-acting, like standard doors. The designs are stamped into the steel, keeping them reasonably priced. Accents woodtones are printed directly onto the door for a striking, beautiful and realistic wood look. One "board" with a lighter tone might be sitting right next to another one with a darker tint, not unlike what you might find in a contemporary piece of furniture. The faux wood grains line up with the emobssing on the panels for a one-of-a-kind, stylish look that no other brand can match.



16' x 7' Pricing: CHI Carriage Doors w/ Windows, Accents Woodtones*

Door Model	Description	Per Door	Subtotal (Price x 1)	Openers, Extras	Total Job Price
5283	2" thick, polystyrene insulation, r-value = 9.65	\$4,750	\$4,750	\$745	\$5,495
5216	2" thick, polyurethane insulation, r-value = 16.55	\$5,475	\$5,475	\$745	\$6,220
	Lang papel doors have different model numbers. Drises do not shange				

Long panel doors have different model numbers. Prices do not change.

CHI Stamped Steel Carriage House Doors w/ Accents Woodtones Sample Looks



Cedar | Stockton Windows



Driftwood | Arched Stockton



Walnut | Arched Madison



Call either number (they both go to the same office)

Clopay Coachman Overlay Carriage House Doors

4-Layer (Steel + Insulation + Steel + Overlay) Carriage Doors

6.5-18.4

For a beautiful, higher-end, more realistic-looking carriage house garage door, Clopay Coachman Collection garage doors are next-level. These doors start with a 3-layer (steel + insulation + steel) base door, then composite overlays are added to create numerous more 3-dimensional designs, including crossbucks, full vertical panels and more. They are upward-acting like any standard garage door.

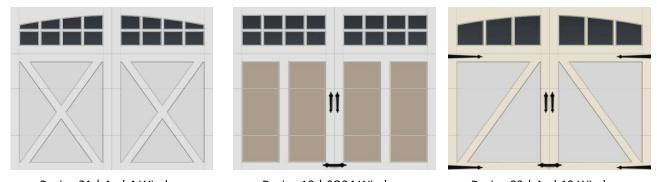


16' x 7' Pricing for Coachman Doors with Clear DSB Windows*

Door	Description	Per Door	Subtotal	Openers,	Total Job
Model	Description	Per Door	(Price x 1)	Extras	Price
CD21	1-3/8" thick, polystyrene base door, r-value = 6.5	\$6,375	\$6,375	\$745	\$7,120
CG21	2" thick, polystyrene base door, r-value = 9.0	\$6,750	\$6,750	\$745	\$7,495
CGU21	2" thick, polyurethane base door, r-value = 18.4	\$7,500	\$7,500	\$745	\$8,245
Difforon	t overlav designs have different model numbers. Prices	do not chan		otal Joh Pri	

Different overlay designs have different model numbers. Prices do not change.

Clopay 4-Layer Coachman Collection Sample Looks



Design 21 | Arch4 WindowsDesign 12 | SQ24 WindowsDesign 22 | Arch13 Windows*Prices on polyurethane doors w/ windows on this page include upgraded double-pane insulated glass :)



Call either number (they both go to the same office)

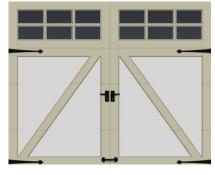
Clopay 4-Layer Coachman Collection Sample Looks, Continued



Design 12 | SQ23 Windows

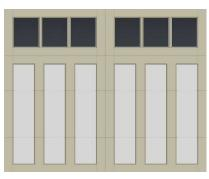


Design 11 | REC14 Windows





Design 21 | SQ24 Windows



Design 13 | REC13 Windows



Design 12 | Arch1 Windows

Design 22 | SQ23 Windows

For more design options, visit:

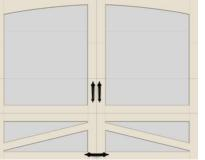
http://www.doorsdoneright.net/carriage-house-overlay/

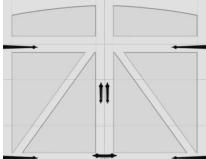
16' x 7' Pricing for Coachman Doors Without Windows

Door	Description	Per Door	Subt		Openers,	Total Job
Model	Description		(Price	e x 1)	Extras	Price
CD21	1-3/8" thick, polystyrene base door, r-value = 6.5	\$5,600	\$5 <i>,</i> 6	500	\$745	\$6,345
CG21	2" thick, polystyrene base door, r-value = 9.0	\$5,925	\$5 <i>,</i> 9	\$5,925 \$74		\$6,670
CGU21	2" thick, polyurethane base door, r-value = 18.4	\$6,400	\$6,400 \$745		\$7,145	
Different overlay designs have different model numbers. Prices do not change. Total Job Price ^						ce ^

Different overlay designs have different model numbers. Prices do not change.







Design 12 | Solid Top11

Design 34 | Solid Arch Top

Design 22 | Solid Arch Top

Questions about r-values? Visit:

www.doorsdoneright.net/r



Call either number (they both go to the same office)

CHI Brand Overlay Carriage House Doors

4-Layer (Steel + Insulation + Steel + Overlay) Carriage Doors

10.29-17.54

R-value

Nicer in some ways than the Clopay Coachman doors (which we always considered to be the gold standard of overlay doors), and at a better price. The overlays on these doors are not hollow, which we think is awesome. The fact that the overlays are thicker and have a more plain edge give these doors a somewhat more "rustic" look than the Coachman's more refined detailing.



16' x 7' Pricing: CHI Overlay Carriage House Doors w/ Windows*

Door Model	Description	Per Door	Subtota (Price x 1		Total Job Price
5334	2" thick, polystyrene insulation, r-value = 10.29	\$6,375	\$6,375	\$745	\$7,120
5634	2" thick, polyurethane insulation, r-value = 17.54	\$7,050	\$7,050	\$745	\$7,795
Differer	it designs have different model numbers. Prices do		Total Job Pri	ce ^	

erent designs have different model numbers. Prices do not change.

CHI Overlay Carriage House Doors w/ Windows Sample Looks



Design 34 | Plain Windows

Design 32 | Stockton Windows

Design 33A | Arched Stockton



Call either number (they both go to the same office)

CHI 3-Layer Skyline Flush and Planks Garage Doors

3-Layer (Steel + Insulation + Steel) Flush or Ribbed Garage Doors

10.29-17.54


3-layer (steel + insulation + steel) modern steel garage doors present a durable, attractive and energy efficient way to match your garage door to your home's modern or contemporary exterior. Available in a wide variety of colors, including CHI's Plank Accents woodtone finish, two section textures (flush woodgrain or planks (grooved) woodgrain) and near-countless window layout possibilities, these doors are a smart way nail the modern look you're going for while staying in your budget.



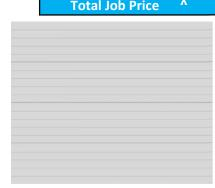
16' x 7' 3-Layer Modern CHI Doors, No Windows, Standard Colors

Door	Description	Per Door	Subtotal (Price x 1)	•	Total Job
Model		60 77F	(Price x 1) \$2.775	Extras \$745	Price \$3,520
2147	2" thick, polystyrene insulation, r-value = 10.29	\$2,775	ŞZ,775	<u>ې745</u>	. ,
2148	2" thick, polyurethane insulation, r-value = 17.54	\$3,250	\$3,250	\$745	\$3,995
Disale new different and deliver being deliver being a statement of the second					

Planks panel designs have different model numbers. Prices do not change.








Flush, Woodgrain Texture - Desert Tan Flush, Wood Color Options:

Flush, Woodgrain Texture - Graphite

Planks, Woodgrain Texture - White





Call either number (they both go to the same office)

16' x 7' 3-Layer Modern CHI Doors, No Windows, Planks Accents Woodtones

Door Model	Description	Per Door	Subtotal (Price x 1)	Openers, Extras	Total Job Price	
2347	2" thick, polystyrene insulation, r-value = 10.29	\$4,000	\$4,000	\$745	\$4,745	
2348	2" thick, polyurethane insulation, r-value = 17.54	\$4,475	\$4,475	\$745	\$5,220	
	Total Job Price ^					





Cedar Planks Accents Woodtone

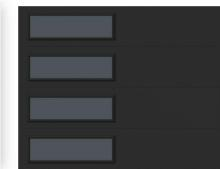
Carbon Oak Planks Accents Woodtone Dark Oak Planks Accents Woodtone



16' x 7' 3-Layer Modern CHI Doors, 4 Long Panel Windows, Standard Colors*

Door	Description	Per Door	Subtotal		Openers,	Total Job
Model	Description		(Price	e x 1)	Extras	Price
2147	2" thick, polystyrene insulation, r-value = 10.29	\$3,475	\$3,475		\$745	\$4,220
2148	2" thick, polyurethane insulation, r-value = 17.54	\$4,200	\$4,200		\$745	\$4 <i>,</i> 945
Planks panel designs have different model numbers. Prices do not change.				Т	otal Job Pri	ce ^







White Flush w/ Vertical Windows

Black Flush w/ Vertical Windows

Gray Planks w/ Short Vertical Windows

Notes on Price Table Directly Above:

Prices listed include 1 vertical column of tinted, obscure or clear glass. Other glass options are available. Model 2148 pricing includes double-pane insulated glass. Model 2147 pricing includes single-pane glass. Black window frames are available w/ any color door. Please specify black frames or color-matched frames. Short panel windows cost less than long panel windows, so pricing will be lower than listed in table above.



Call either number (they both go to the same office)

16' x 7' 3-Layer Planks Accents Woodtone CHI Doors, Long Panel Windows

Door	Description	Per Door	Subtotal	Openers,	Total Job
Model	Description		(Price x 1)	Extras	Price
2347	2" thick, polystyrene insulation, r-value = 10.29	\$4,700	\$4,700	\$745	\$5 <i>,</i> 445
2348	2" thick, polyurethane insulation, r-value = 17.54	\$5,425	\$5,425	\$745	\$6,170
Total Job Price ^					







Cedar | Long Panel | Black Frames

Driftwood | Long Panel | Black Frames

Natural Oak | Short Panel

Notes on Price Table Directly Above:

Prices listed include 1 vertical column of tinted, obscure or clear glass. Other glass options are available. Model 2348 pricing includes double-pane insulated glass. Model 2347 pricing includes single-pane glass. Black window frames are available in all colors. Please specify if you want black frames or color-matched frames. Short panel windows cost less than long panel windows, so pricing will be lower than specified in table above.

For More Info, Design Options, Details, View the Brochure:

www.doorsdoneright.net/wp-content/uploads/2022/03/CHI-Contemporary-Collection.pdf

To See What These Doors Look Like in Real Life, Visit:


www.doorsdoneright.net/installs

Questions about r-values? Visit:

www.doorsdoneright.net/r

Interested in a different opener or adding one? Visit:


The last page of this catalog, or: www.doorsdoneright.net/new-garage-door-openers/















Central NJ: 609-445-4444

Call either number (they both go to the same office)

Clopay Avante AX Aluminum-and-Glass Garage Doors

Aluminum Frame Garage Doors with Glass Panels

Varies

Transform your home's appearance with the modern look of a glass and aluminum garage door. The Clopay[®] AVANTE[™] collection gives you the opportunity to customize a new garage door for your home. Access the beauty of natural light during the day, and return home to a warm glow at night. Different window options allow you to choose the right degree of natural light for your home and privacy needs. You can even add a splash of color by choosing aluminum panels to match your favorite frame



16' x 7' Pricing On Clopay Avante AX Doors in Premium Colors*

Door	Description	Per Door	Subtotal	Openers,	Total Job		
Model	Description F		(Price x 1)	Extras	Price		
AX	With 1/8" (single-pane) clear tempered glass	glass \$7,800 \$7,800		\$745	\$8,545		
AX	With 1/8" (single-pane) frosted tempered glass	\$9,875	\$9,875	\$745	\$10,620		
AX	With 1/2" (double-pane) clear tempered glass	\$10,550	\$10,550	\$745	\$11,295		
AX	With 1/2" (double-pane) frosted tempered glass	\$14,325	\$14,325	\$745	\$15,070		
*Promi	*Premium colors are black anodized, bronze anodized, dark bronze anodized						

*Premium colors are black anodized, bronze anodized, dark bronze anodized

Avante AX Doors in Premium Colors Sample Looks



Black Anodized

Dark Bronze Anodized



Call either number (they both go to the same office)

Clopay Avante AX Aluminum-and-Glass Garage Doors, Continued

16' x 7' Pricing On Clopay Avante AX Doors in Standard Colors*

Door	Description	Per Door	Subtotal	Openers,	Total Job			
Model	Description	Per Door	(Price x 1)	Extras	Price			
AX	With 1/8" (single-pane) clear tempered glass	' (single-pane) clear tempered glass \$7,500 \$7,500		\$745	\$8,245			
AX	With 1/8" (single-pane) frosted tempered glass	\$9,575	\$9,575	\$745	\$10,320			
AX	With 1/2" (double-pane) clear tempered glass	\$10,250	\$10,250	\$745	\$10,995			
AX	With 1/2" (double-pane) frosted tempered glass	\$14,025	\$14,025	\$745	\$14,770			
*Standa	*Standard colors: clear aluminum apodized or painted white bronze or chocolate Total Job Price A							

*Standard colors: clear aluminum anodized or painted white, bronze or chocolate Total


Avante AX Doors in Standard Colors Sample Looks



Chocolate (Painted)







Aluminum Anodized

Bronze (Painted)

White (Painted)

For more info: http://www.doorsdoneright.net/aluminum-and-glass-garage-doors/



Call either number (they both go to the same office)

The Best Options in Openers. Prices Include Expert Installation.

	Littlester			Cranse and	CHARDESPLIN
Brand	Liftmaster	Liftmaster	Liftmaster	Chamberlain	Chamberlain
Model	87504R	84505R	83650	B4505T	D2101C
Home Depot Price	\$774	\$703 -	\$610	Varies	Varies
Doors Done Right Fully Installed Price	\$745	\$675	\$595	\$495	\$435
If it was a car it would be a:	Tesla Model S	Lexus LS	Toyota Camry	Kia Optima	Barbie Car (:
Why we choose that car:	Feature-Rich, DC Motor, Advanced	Smooth, Durable, Excellent Quality	Great Mid-Range Value, Durable	Cost-Effective, OK Quality Level	Very Basic, Ok for Short- to Mid-Term
Our Quality Assessment	High Quality	High Quality	High Quality	Mid-Quality	Low-Mid Quality
Drive Type	Quiet Belt	Quiet Belt	Rugged Chain	Quiet Belt	Rugged Chain
Lighting Level	Corner-to-Corner Built-In LED	Built-In LED on 2 Sides	Takes 2 Bulbs Up to 100W Each	Takes 2 Bulbs Up to 100W Each	Takes 1 Bulb Up to 100W
Built-In myQ Phone App	 Image: A set of the set of the	 Image: A set of the set of the	>	>	
Lock Switch on Wall Button	 ✓ 	 	>	>	
Built-In LED Lights	 ✓ 	~		i.	
Camera	 Image: A set of the set of the	 Image: A set of the set of the			
Battery Backup	 Image: A set of the set of the			i.	
Motion-Activated Lights	 Image: A set of the set of the			÷.	
Timer-To-Close	 Image: A set of the set of the				
Motor Warranty	Lifetime	Lifetime	Lifetime	Lifetime	6 Year
Belt/Chain Warranty	Liftetime	Liftetime	1 Year	Liftetime	1 Year
Parts Warranty	5 Year	1 Year	1 Year	5 Year	1 Year
Accessory/Battery Warranty	1 Year	1 Year	1 Year	1 Year	1 Year
Install Labor Warranty	2-Year	2-Year	2-Year	2-Year	2-Year
Repair Labor Warranty (No-Cost Covered-Parts Replacement)	2-Year	2-Year	2-Year	None	None
Qty We Try To Stock Each Truck	2	2	2	1	1

All openers are priced with 2 handheld remote controls and 1 outside number pad.

Optional Extras

Add an Extra or Subtract a Remote Control	+/- \$5	Add if your door requires a (nominal) 8' rail (Liftmaster)	\$60
Subtract an Outside Number Pad	- \$20	Add if your door requires a (nominal) 8' rail (Chamberlain)	\$80

All openers are priced with 2 handheld remote controls and 1 outside number pad. If you need more remotes, we'll sell you a maximum of 2 additional ones, with the purchase of an opener, at the price listed above. If you end up with more remotes or number pads than you want when purchasing openers from us, we'll "buy" them back from you at the prices listed above. Each opener must get at least 1 remote control. Subject to availability on truck.



Call either number (they both go to the same office)

Other Door Options

These doors might not be our preferred doors in each category, but in many instances, a different door might make a lot of sense.

	Total Job Price = 1 Door, Openers, Extras				
	Per Door	Total Job	Per Door	Total Job	
Door Model	No	Price No	With	Price With	
	Windows	Windows	Windows	Windows	

Steel Raised Panel Doors - Standard Colors

1-Layer Steel Raised Panel Doors (Steel)				
Clopay Traditional Panel T50S (short) or T50L (long)	\$2,025	\$2,770	\$2,475	\$3,220
Amarr Lincoln 1000 - long or short panel	\$1,950	\$2,695	\$2,400	\$3,145
Amarr Heritage 1000 - heavy gauge - long or short panel	\$2,075	\$2,820	\$2,525	\$3,270
2-Layer Steel Raised Panel Doors (Steel + Insulation)				
Clopay Traditional Panel T52S (Short), T52L (Long) - R = 6.3	\$2 <i>,</i> 325	\$3,070	\$2,775	\$3,520
Amarr Lincoln 2000 - long or short panel - R = 6.64	\$2 <i>,</i> 350	\$3 <i>,</i> 095	\$2 <i>,</i> 900	\$3 <i>,</i> 645
Amarr Heritage 2000 - long, short panel (heavy gauge)	\$2 <i>,</i> 475	\$3,220	\$3 <i>,</i> 025	\$3,770
3-Layer Steel Raised Panel Doors (Steel + Insulation + Steel)				
CHI 2283 (short) or 4283 (long) - 2" Polystyrene - R = 9.65	\$2,675	\$3,420	\$3 <i>,</i> 250	\$3 <i>,</i> 995
Amarr Lincoln 3138 - 1-3/8" Polystyrene - R = 6.48	\$2 <i>,</i> 650	\$3 <i>,</i> 395	\$3,125	\$3 <i>,</i> 870
Amarr Heritage 3000 - 2" Polystyrene - R = 9.05	\$2,775	\$3,520	\$3 <i>,</i> 250	\$3 <i>,</i> 995
CHI 2216 (short), 4216 (long) - 2" Polyurethane - R = 17.19	\$3,150	\$3,895	\$3 <i>,</i> 850	\$4,595

3-Layer CHI Accents Woodtone Raised Panel Doors (Steel + Insulation + Steel)						
CHI 2283 (short) or 4283 (long) - 2" Polystyrene - R = 9.65	\$4,000	\$4,745	\$4,575	\$5,320		
CHI 2216 (short), 4216 (long) - 2" Polyurethane - R = 17.19	\$4,475	\$5,220	\$5,175	\$5,920		

Stamped Steel Carriage House Garage Doors - Standard Colors

1-Layer (Steel) Stamped Steel Carriage House Doors						
Clopay GD5S (short), GD5L (long) Beadboard	\$2,200	\$2,945	\$2,775	\$3,520		
2-Layer (Steel + Insulation) Stamped Steel Carriage House Doors						
Clopay GD5SV (short), GD5LV (long) Beadboard - R = 6.3	\$2,500	\$3,245	\$3,075	\$3,820		
3-Layer (Steel + Insulation + Steel) Stamped Steel Carriage House Doors						
CHI 5283 (short), 5983 (long) - 2" Polystyrene - R = 9.65	\$2,950	\$3,695	\$3,575	\$4,320		
CHI 5216 (short), 5916 (long) - 2" Polyurethane - R = 16.55	\$3,450	\$4,195	\$4,250	\$4,995		

To See What These Doors Look Like in Real Life, Visit:

www.doorsdoneright.net/installs

To See Subtle Design Differences in the Raised Panels Doors on This Page, Visit: www.doorsdoneright.net/panels