

Call either number (they both go to the same office)



# 8' x 7' Garage Door Catalog

This catalog contains pricing for our favorite garage door options from the top garage door manufacturers in America, including Clopay, CHI and Amarr.

## All Pricing in This Catalog Includes:

- 1 Equipment the equipment listed and related installation materials
- 2 Installation a neat, safe, durable, professional installation under standard conditions
- 3 New Tracks and Hardware including new springs, rollers, pulleys, cables, etc
- 4 Heavy Duty Hardware no cheap plastic rollers, no light gauge hinges on 3-layer+ doors
- 5 Vinyl Trim new vinyl weather-stripping around the top and sides of doors
- 6 Removal and Disposal we take down and cart away your old equipment
- 7 Top Section Reinforcement to properly secure a new or existing opener to new door
- 8 Interior Side Lock to lock your door in case of emergency
- 9 Sales Tax with a signed NJ ST-8 form, we don't need to collect any sales tax!

## **Pricing In This Catalog is For These Quantities and Options:**

Door Qty	Size of Door
2	8' x 7'

Opener Qty	Opener Model
2	83650

Payment Method
Cash, Check, ACH

## **These Are Your Openers and Extras Prices**

	ese Are Tour Openers and Ext	143 1 11003	Each	Subtotal
2	Liftmaster model 83650 Premium Series ch	hain drive opener,	\$595	\$1,190
	1 outside number pad (each) and 2 remote	e controls (each)		
1	Multiple door and opener discount		-\$140	-\$140
		Total Added Price for Openers, Extras	\$1,	.050

#### Pricing in This Catalog Represents Our Best Attempt to Give 100% Accurate, All-In Pricing

But spec's and prices are subject to change. Some issues, such as extra low ceilings might increase your cost. We'll lock down pricing with an accurate, complete estimate after visiting your house to measure and inspect.



Call either number (they both go to the same office)

# **Clopay Premium Series Garage Doors**

#### 3-Layer (Steel + Insulation + Steel) Raised Panel Doors

R-valu

6.5-18.4

Most (maybe 85%) of the houses in NJ have steel raised panel doors. Clopay Premium Series steel raised panel doors are strong, durable, 3-layer doors and come with their "elegant" panel design - the nicest-looking on the market. When you get them with upgraded hardware (not big-box-store hardware!) these doors are the best in class. Choose short or long panel - no difference in price.



## 8' x 7' Pricing with Decorative Insert Series Windows\*

Door	Description	Installed	Subtot	al	Openers,	Total Job
Model	Description	<b>Door Price</b>	(Price x	2)	Extras	Price
4050	1-3/8" thick, polystyrene insulation, r-value = 6.5	\$1,650	\$3,30	0	\$1,050	\$4,350
4300	2" thick, polystyrene insulation, r-value = 9.0	\$1,700	\$3,40	0	\$1,050	\$4,450
9130	1-3/8" thick, polyurethane insulation r-value = 12.9	\$1,875	\$3,750	0	\$1,050	\$4,800
9200	2" thick, polyurethane, r-value = 18.4	\$1,975	\$3,950	0	\$1,050	\$5,000
Long pa	Long panel doors have different model numbers. Prices do not change.					ce ^

#### Sample Looks (Clopay Premium Series w/ Decorative Insert Series Windows):



Short Panel w/ Charleston 508

Short Panel w/ Colonial 509

Short Panel w/ Prairie 510

<sup>\*</sup>Prices on polyurethane doors w/ windows on this page include upgraded double-pane insulated glass:)



Call either number (they both go to the same office)


## Sample Looks (Clopay Premium w/ Decorative Insert Series Windows, Continued):



Short Panel w/ Sunset 603

Long Panel w/ Stockton 612

Long Panel w/ Prairie 610



Short Panel w/ Charleston 608

Short Panel w/ Sunset 503

Long Panel w/ Madison Arch 613

#### For more design options, visit:

www.doorsdoneright.net/raised-panel-door-looks/

#### Questions about r-values? Visit:

www.doorsdoneright.net/r

#### Questions about 1-layer, 2-layer and 3-layer doors? Visit:

www.doorsdoneright.net/layers

#### To See What These Doors Look Like in Real Life, Visit:

www.doorsdoneright.net/installs

#### Interested in a different opener or adding one? Visit:

The last page of this catalog, or: www.doorsdoneright.net/new-garage-door-openers/

#### For even more information, visit:

www.doorsdoneright.net/faqs/



Call either number (they both go to the same office)

# 8' x 7' Pricing without Windows (Solid Door)

Door	Description	Per	Subtotal	Openers,	Total Job
Model	Description	Door	(Price x 2)	Extras	Price
4050	1-3/8" thick, polystyrene insulation, r-value = 6.5	\$1,400	\$2,800	\$1,050	\$3,850
4300	2" thick, polystyrene insulation, r-value = 9.0	\$1,475	\$2,950	\$1,050	\$4,000
9130	1-3/8" thick, polyurethane insulation, r-value = 12.9	\$1,475	\$2,950	\$1,050	\$4,000
9200	2" thick, polyurethane, r-value = 18.4	\$1,600	\$3,200	\$1,050	\$4,250

Long panel doors have different model numbers. Prices do not change.

**Total Job Price** 

#### Sample Looks (Clopay Premium Series - No Windows):



Short Panel - No Windows

Long Panel - No Windows


# 8' x 7' Pricing w/ Architectural Series (Larger, Richer-Looking) Windows\*

Door	Description	Per	Subtotal	Openers,	Total Job
Model	Description	Door	(Price x 2)	Extras	Price
4300	2" thick, polystyrene insulation, r-value = 9.0	\$2,000	\$4,000	\$1,050	\$5,050
9130	1/3/8" thick, polyurethane insulation, r-value = 12.9	\$2,075	\$4,150	\$1,050	\$5,200
9200	2" thick, polyurethane, r-value = 18.4	\$2,200	\$4,400	\$1,050	\$5,450

Long panel doors have different model numbers. Prices do not change.

Total Job Price

## Sample Looks (Clopay Premium Series w/ Architectural Series Windows):



Long Panel - Long w/ Square Grilles

Short Panel - Arch2 w/ Grilles

Long Panel - Arch1 w/ Grilles

## For more design options, visit:

http://www.doorsdoneright.net/raised-panel-door-looks/

<sup>\*</sup>Prices on polyurethane doors w/ windows on this page include upgraded double-pane insulated glass:)



Call either number (they both go to the same office)

#### **Clopay Premium Series Colors**



<sup>\*</sup>Premium finishes, which cost more. Not all colors available in all models. UG = Ultragrain woodtone.

Additional Cost to Base Price for Premium Finishes - Ultragrain and Black - Per Door

\$375

#### **Additional Resources**





### We Carry All Major Manufacturers



And lots of smaller ones, too!

Premium Series: https://literature.clopay.com/pdf\_files/RSDR-PREM3LAYERSS-13.pdf Ultragrain: https://literature.clopay.com/pdf\_files/RSDR-ULTRAGRAIN-08.pdf

## For more design options, visit:

http://www.doorsdoneright.net/raised-panel-door-looks/

#### Questions about r-values? Visit:

www.doorsdoneright.net/r

#### Questions about 1-layer, 2-layer and 3-layer doors? Visit:

www.doorsdoneright.net/layers

#### To See What These Doors Look Like in Real Life, Visit:

www.doorsdoneright.net/installs

#### Interested in a different opener or adding one? Visit:

The last page of this catalog, or: www.doorsdoneright.net/new-garage-door-openers/



Call either number (they both go to the same office)

# **CHI Brand Builder-Grade Doors**

#### 1-Layer (Steel) and 2-Layer (Steel + Insulation) Garage Doors

R-valu

0.0 - 7.94

When it comes to 1-layer (steel) and 2-layer (steel + insulation) raised panel garage doors, we think CHI is best-in-class. A nice panel design, quality finish and overall great manufacturing make these doors a great choice for a detached garage, a house flip, or to keep costs extra low. 1- and 2-layer doors are not as tough or quiet as 3-layer doors, but they should do the job, even over the long term.



## 8' x 7' Pricing with Windows and Designer Inserts

Door Model	Description	Installed Door Price	Subtotal (Price x 2)	Openers, Extras	Total Job Price		
2250*	2" thick, non-insulated, r-value = 0.0	\$1,375	\$2,750	\$1,050	\$3,800		
2251*	2" thick, 2-layer w/ vinyl back, r-value = 7.94	\$1,550	\$3,100	\$1,050	\$4,150		
*1 0000	*Long panel deers have different model numbers. Drices de not shange.						

<sup>\*</sup>Long panel doors have different model numbers. Prices do not change.

Total Job Price ^

# 8' x 7' Pricing without Windows

Door Model	Description	Per Door	Subtotal (Price x 2)	Openers, Extras	Total Job Price			
2250*	2" thick, non-insulated, r-value = 0.0	\$1,125	\$2,250	\$1,050	\$3,300			
2251*	2" thick, 2-layer w/ vinyl back, r-value = 7.94	\$1,275	\$2,550	\$1,050	\$3,600			
*1 0000	*Long panel de ors have different model numbers. Drives de not change.							

\*Long panel doors have different model numbers. Prices do not change.


Total Job Price





Call either number (they both go to the same office)


#### **CHI Panel Options**



Short Panel

Long Panel

#### **CHI Window Options**





Call either number (they both go to the same office)

# **Clopay 3-Layer Gallery Collection Garage Doors**

#### 3-Layer (Steel + Insulation + Steel) Carriage House Doors

R-value

6.5-18.4

These 3-layer carriage-house-style doors might look like they open out, but they are upward-acting, like standard doors. The designs are stamped into the steel, keeping them reasonably priced. Gallery Collection doors come with larger windows than doors in the same range from CHI and Amarr, so they're our #1 choice for stamped steel carriage house doors in standard colors. When you buy them with upgraded hardware (not big-box-store hardware!) these are top quality, no-maintenance, very durable, highly attractive doors.




# 8' x 7' Pricing with Clear DSB Windows in Standard Colors\*

Door	Description	Installed	Subtotal	Openers,	Total Job
Model	Description [	Door Price	(Price x 2)	Extras	Price
GD1SP	1-3/8" thick, polystyrene insulation, r-value = 6.5	\$1,900	\$3,800	\$1,050	\$4,850
GD2SP	2" thick, polystyrene insulation, r-value = 9.0	\$1,975	\$3,950	\$1,050	\$5,000
GD1SU	1-3/8" thick, polyurethane insulation, r-value = 12.9	\$2,150	\$4,300	\$1,050	\$5,350
GD2SU	2" thick, polyurethane insulation, r-value = 18.4	\$2,250	\$4,500	\$1,050	\$5,550

Long panel doors have different model numbers. Prices do not change.

## Clopay 3-Layer Gallery Collection Sample Looks



Long w/ Square Grilles Windows

Arch1 w/ Grilles Windows

Short w/ Square Grilles Windows

**Total Job Price** 

<sup>\*</sup>Prices on polyurethane doors w/ windows on this page include upgraded double-pane insulated glass:)



Call either number (they both go to the same office)

### Clopay 3-Layer Gallery Collection Sample Looks, Continued



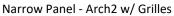
#### For more design options, visit:

www.doorsdoneright.net/cg

\*These doors cost less without windows

# **NEW! Clopay Brand Bridgeport Recessed Panel Doors**







Extended Panel - Arch1 Vertical Grilles



Narrow Panel - Long w/ Square Grilles

## 8' x 7' Pricing with Clear DSB Windows in Standard Colors\*

Door Model	Description	Installed Door Price	Subtotal (Price x 2)	Openers, Extras	Total Job Price
BD1NU	1-3/8" thick, polyurethane insulation, r-value = 12.9	\$2,150	\$4,300	\$1,050	\$5,350
BD2NU	2" thick, polyurethane insulation, r-value = 18.4	\$2,250	\$4,500	\$1,050	\$5,550

Long panel doors have different model numbers. Prices do not change.

Total Job Price ^



Call either number (they both go to the same office)

# **Amarr Brand Hillcrest Value Stamped Steel Carriage Doors**

#### 1-, 2- and 3-Layer (Steel + Insulation + Steel) Carriage Doors

R-valu

0.0-9.05

These 3-layer carriage-house-style doors might look like they open out, but they are upward-acting, like standard doors. The designs are stamped into the steel, keeping them reasonably priced. The windows in this line are smaller than similar models from Clopay and CHI, which negatively impacts the overall look in our opinion, but Amarr does have some really great panel designs that no one else has. Buy them from us with upgraded hardware - not big-box-store hardware!



# 8' x 7' Pricing with Clear Windows in Any Standard Color

Door	Description	Installed	Subtotal	Openers,	Total Job	
Model	Description	Door Price	(Price x 2)	Extras	Price	
HC1000	1-Layer, non-insulated, r-value = 0	\$1,475	\$2,950	\$1,050	\$4,000	
HC2000	2-layer, polystyrene (no steel backer), r-value = 6.64	\$1,675	\$3,350	\$1,050	\$4,400	
HC3138	3-layer, 1-3/8" thick, polystyrene, r-value = 6.48	\$1,800	\$3,600	\$1,050	\$4,650	
HC3000	3-layer, 2" thick, polystyrene, r-value = 9.05	\$1,850	\$3,700	\$1,050	\$4,750	
Actual n	Actual model names: Hillcrest 1000, Hillcrest 2000, Hillcrest 3138, Hillcrest 3000 Total Job Price					

### Amarr Brand Hillcrest Doors w/ Windows Sample Looks







Short Beadboard | Moonlite Windows

Long Beadboard | Stockton Windows

Recessed Panel | Thames Windows

Call either number (they both go to the same office)

## Amarr Brand Hillcrest Doors w/ Windows Sample Looks, Continued



Long Beadboard | Waterford Windows

Recessed Panel | Cascade Windows

Recessed Panel | Arched Thames

Panel and window designs can be mixed and matched. For more info, visit www.doorsdoneright.net/hillcrest

# 8' x 7' Pricing Without Windows in Any Standard Color

Door	Description	Installed	Subtotal	Openers,	Total Job
Model	Description	Door Price	(Price x 2)	Extras	Price
HC1000	1-Layer, non-insulated, r-value = 0	\$1,250	\$2,500	\$1,050	\$3,550
HC2000	2-layer, polystyrene (no steel backer), r-value = 6.64	\$1,400	\$2,800	\$1,050	\$3,850
HC3138	3-layer, 1-3/8" thick, polystyrene, r-value = 6.48	\$1,550	\$3,100	\$1,050	\$4,150
HC3000	3-layer, 2" thick, polystyrene, r-value = 9.05	\$1,600	\$3,200	\$1,050	\$4,250
Actual model names: Hillcrest 1000, Hillcrest 2000, Hillcrest 3138, Hillcrest 3000 Total Job Price					ce ^

## Amarr Brand Hillcrest Doors Without Windows Sample Looks



Recessed Panel | Solid Top Section

Short Beadboard | Solid Top Section

Long Beadboard | Solid Top Section



Call either number (they both go to the same office)

# **Amarr Brand Classica Stamped Steel Carriage Doors**

#### 1-, 2- and 3-Layer (Steel + Insulation + Steel) Carriage Doors

R-valu

0.0-13.35

Amarr's line of Classica brand doors come in a variety of panel designs that other brands just don't do. From raised or recessed panels to "double XX" and "A" designs, these doors look incredibly nice, even if they are of average quality. These doors also come in 3 sections for most common heights, allowing them to do much larger windows. Our recommendation: if you love the design, a small sacrifice in quality is probably worth it.



# 8' x 7' Pricing On Amarr 1-, 2-, and 3-Layer Classica Doors

Door	Description	Installed	Subtotal	Openers,	Total Job
Model	Description	Door Price	(Price x 2)	Extras	Price
C1000	1-Layer, non-insulated, r-value = 0	\$2,075	\$4,150	\$1,050	\$5,200
C2000	2-layer, polystyrene (no steel backer), r-value = 6.64	\$2,350	\$4,700	\$1,050	\$5,750
C3000	3-layer, 2" thick, polyurethane, r-value = 13.35	\$3,000	\$6,000	\$1,050	\$7,050
Actual n	nodel numbers are Classica 1000 Classica 2000 Classic	3 3000	-	Cotal Joh Pri	۲۵ ۸

### Amarr Classica 3000, Classica 2000 and Classica 1000 Sample Looks



Santiago w/ Madeira Windows



Lucern w/ Seine Windows



Bordeaux w/ Thames Windows

Call either number (they both go to the same office)

### Amarr Classica 3000, Classica 2000 and Classica 1000 Sample Looks, Continued



Northampton w/ Madeira Windows



Bordeaux w/ Seine Windows



Lucern w/ Madeira Windows



Lucern w/ Danube Windows



Bordeaux w/ Madeira Windows



Cortona w/ Danube Windows



Cortona w/ Seine Windows



Santiago w/ Seine Windows



Northampton w/ Rhine Windows



Lucern w/ Thames Windows



Northampton w/ Solid Arch Top\*

\*These doors cost less without windows



Call either number (they both go to the same office)

# Clopay 3-Layer Gallery Collection w/ Ultragrain Finish

#### 3-Layer (Steel + Insulation + Steel) Carriage House Doors

R-value

6.5-18.4

The beauty of stained wood without the upkeep. Clopay's Ultra-Grain® paint finish delivers the best of both worlds: the realistic look of natural wood with the low maintenance and energy efficiency of insulated steel. Unlike real wood, it's UV-resistant and impervious to moisture and won't fade, rot, split, shrink or crack, saving you and the environment material, energy and resources necessary to maintain or replace door components.



# 8' x 7' Pricing with Clear DSB Windows and Ultragrain Finish\*

Door	Description	Per Door	Subto	tal	Openers,	Total Job
Model	Description	Per Door	(Price >	k 2)	Extras	Price
GD1SP	1-3/8" thick, polystyrene insulation, r-value = 6.5	\$2,275	\$4,55	0	\$1,050	\$5,600
GD2SP	2" thick, polystyrene insulation, r-value = 9.0	\$2,350	\$4,70	00	\$1,050	\$5,750
GD1SU	1-3/8" thick, polyurethane insulation, r-value = 12.9	\$2,525	\$5,05	\$5,050 \$1,050		\$6,100
GD2SU	2" thick, polyurethane insulation, r-value = 18.4	\$2,625	\$5,25	50	\$1,050	\$6,300
Long panel doors have different model numbers. Prices do not change.				1	otal Job Pri	ce ^

Clopay 3-Layer Gallery Collection Sample Looks







Medium Finish Dark Oak Walnut Oak

<sup>\*</sup>Prices on polyurethane doors w/ windows on this page include upgraded double-pane insulated glass:)



Call either number (they both go to the same office)

# **CHI Carriage House Doors w/ Accents Woodtones**

#### 3-Layer (Steel + Insulation + Steel) Stamped Carriage House

R-valu

9.65-16.55

These 3-layer carriage-house-style doors might look like they open out, but they are upward-acting, like standard doors. The designs are stamped into the steel, keeping them reasonably priced. Accents woodtones are printed directly onto the door for a striking, beautiful and realistic wood look. One "board" with a lighter tone might be sitting right next to another one with a darker tint, not unlike what you might find in a contemporary piece of furniture. The faux wood grains line up with the emobssing on the panels for a one-of-a-kind, stylish look that no other brand can match.



## 8' x 7' Pricing: CHI Carriage Doors w/ Windows, Accents Woodtones\*

Door Model	Description	Per Door	Subtotal (Price x 2		Total Job Price
5283	2" thick, polystyrene insulation, r-value = 9.65	\$2,600	\$5,200	\$1,050	\$6,250
5216	2" thick, polyurethane insulation, r-value = 16.55	\$3,025	\$6,050	\$1,050	\$7,100
Long pa	Long panel doors have different model numbers. Prices do not change.				ce ^

## CHI Stamped Steel Carriage House Doors w/ Accents Woodtones Sample Looks







Driftwood | Arched Stockton



Walnut | Arched Madison

<sup>\*</sup>Prices on polyurethane doors w/ windows on this page include upgraded double-pane insulated glass:)



Call either number (they both go to the same office)

# **Clopay Coachman Overlay Carriage House Doors**

#### 4-Layer (Steel + Insulation + Steel + Overlay) Carriage Doors

R-valu

6.5-18.4

For a beautiful, higher-end, more realistic-looking carriage house garage door, Clopay Coachman Collection garage doors are next-level. These doors start with a 3-layer (steel + insulation + steel) base door, then composite overlays are added to create numerous more 3-dimensional designs, including crossbucks, full vertical panels and more. They are upward-acting like any standard garage door.



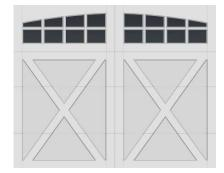
# 8' x 7' Pricing for Coachman Doors with Clear DSB Windows\*

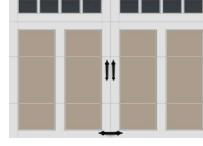
Door	Description	Per Door	Subtotal	Openers,	Total Job
Model	Description	Pel Dool	(Price x 2)	Extras	Price
CD21	1-3/8" thick, polystyrene base door, r-value = 6.5	\$3,475	\$6,950	\$1,050	\$8,000
CG21	2" thick, polystyrene base door, r-value = 9.0	\$3,675	\$7,350	\$1,050	\$8,400
CGU21	2" thick, polyurethane base door, r-value = 18.4	\$4,050	\$8,100	\$1,050	\$9,150

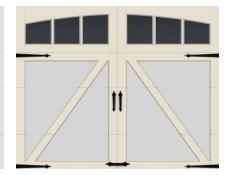
Different overlay designs have different model numbers. Prices do not change.

Total Job Price ^

### Clopay 4-Layer Coachman Collection Sample Looks







Design 21 | Arch4 Windows

Design 12 | SQ24 Windows

Design 22 | Arch13 Windows


<sup>\*</sup>Prices on polyurethane doors w/ windows on this page include upgraded double-pane insulated glass:)

Call either number (they both go to the same office)

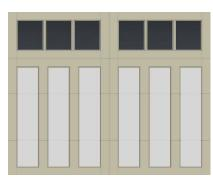
### Clopay 4-Layer Coachman Collection Sample Looks, Continued



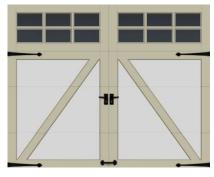
Design 12 | SQ23 Windows



Design 11 | REC14 Windows



Design 13 | REC13 Windows



Design 22 | SQ23 Windows



Design 21 | SQ24 Windows



Design 12 | Arch1 Windows

### For more design options, visit:

http://www.doorsdoneright.net/carriage-house-overlay/

## 8' x 7' Pricing for Coachman Doors Without Windows

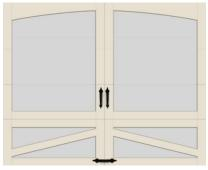
Door Model	Description	Per Door	Subtotal (Price x 2)	Openers, Extras	Total Job Price
CD21	1-3/8" thick, polystyrene base door, r-value = 6.5	\$3,075	\$6,150	\$1,050	\$7,200
CG21	2" thick, polystyrene base door, r-value = 9.0	\$3,250	\$6,500	\$1,050	\$7,550
CGU21	2" thick, polyurethane base door, r-value = 18.4	\$3,500	\$7,000	\$1,050	\$8,050

Different overlay designs have different model numbers. Prices do not change.

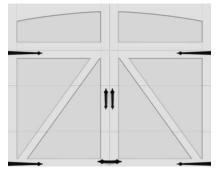
Total Job Price ^



Design 12 | Solid Top11



Design 34 | Solid Arch Top



Design 22 | Solid Arch Top

#### **Questions about r-values? Visit:**



Call either number (they both go to the same office)

# **CHI Brand Overlay Carriage House Doors**

### 4-Layer (Steel + Insulation + Steel + Overlay) Carriage Doors

R-value

10.29-17.54

Nicer in some ways than the Clopay Coachman doors (which we always considered to be the gold standard of overlay doors), and at a better price. The overlays on these doors are not hollow, which we think is awesome. The fact that the overlays are thicker and have a more plain edge give these doors a somewhat more "rustic" look than the Coachman's more refined detailing.



## 8' x 7' Pricing: CHI Overlay Carriage House Doors w/ Windows\*

Door Model	Description	Per Door	Subtotal (Price x 2)	Openers, Extras	Total Job Price
5334	2" thick, polystyrene insulation, r-value = 10.29	\$3,575	\$7,150	\$1,050	\$8,200
5634	2" thick, polyurethane insulation, r-value = 17.54	\$3,850	\$7,700	\$1,050	\$8,750
Different designs have different model numbers. Prices do not change.				<b>Total Job Pri</b>	ce ^

### CHI Overlay Carriage House Doors w/ Windows Sample Looks







Design 34 | Plain Windows

Design 32 | Stockton Windows

Design 33A | Arched Stockton

<sup>\*</sup>Prices on polyurethane doors w/ windows on this page include upgraded double-pane insulated glass:)



Call either number (they both go to the same office)

# **CHI 3-Layer Skyline Flush and Planks Garage Doors**

#### 3-Layer (Steel + Insulation + Steel) Flush or Ribbed Garage Doors

10.29-17.54


3-layer (steel + insulation + steel) modern steel garage doors present a durable, attractive and energy efficient way to match your garage door to your home's modern or contemporary exterior. Available in a wide variety of colors, including CHI's Plank Accents woodtone finish, two section textures (flush woodgrain or planks (grooved) woodgrain) and near-countless window layout possibilities, these doors are a smart way nail the modern look you're going for while staying in your budget.



# 8' x 7' 3-Layer Modern CHI Doors, No Windows, Standard Colors

Door	Description	Per Door	Subto	otal	Openers,	Total Job
Model	Description	Per Door	(Price	x 2)	Extras	Price
2147	2" thick, polystyrene insulation, r-value = 10.29	\$1,550	\$3,1	00	\$1,050	\$4,150
2148	2" thick, polyurethane insulation, r-value = 17.54	\$1,825	\$3,6	\$3,650 \$1,050		
Planks p	Planks panel designs have different model numbers. Prices do not change.				otal Job Pri	ce ^

Planks panel designs have different model numbers. Prices do not change.




Flush, Woodgrain Texture - Desert Tan

Flush, Woodgrain Texture - Graphite

Planks, Woodgrain Texture - White

**Color Options:** 





Call either number (they both go to the same office)

#### 8' x 7' 3-Layer Modern CHI Doors, No Windows, Planks Accents Woodtones

Door   Model	Description	Per Door	Subtotal (Price x 2)	Openers, Extras	Total Job Price
2347	2" thick, polystyrene insulation, r-value = 10.29	\$2,275	\$4,550	\$1,050	\$5,600
2348	2" thick, polyurethane insulation, r-value = 17.54	\$2,500	\$5,000	\$1,050	\$6,050

**Total Job Price** 







Cedar Planks Accents Woodtone

Carbon Oak Planks Accents Woodtone Dark Oak Planks Accents Woodtone



## 8' x 7' 3-Layer Modern CHI Doors, 4 Long Panel Windows, Standard Colors\*

Door Model	Description	Per Door	Subte (Price		Openers, Extras	Total Job Price
2147	2" thick, polystyrene insulation, r-value = 10.29	\$2,250	\$4,5	00	\$1,050	\$5,550
2148	2" thick, polyurethane insulation, r-value = 17.54	\$2,775	\$5,5	550	\$6,600	
Planks panel designs have different model numbers. Prices do not change.					otal Job Pri	ce ^

Planks panel designs have different model numbers. Prices do not change.





White Flush w/ Vertical Windows

Black Flush w/ Vertical Windows

Gray Planks w/ Short Vertical Windows

#### **Notes on Price Table Directly Above:**

Prices listed include 1 vertical column of tinted, obscure or clear glass. Other glass options are available. Model 2148 pricing includes double-pane insulated glass. Model 2147 pricing includes single-pane glass. Black window frames are available w/ any color door. Please specify black frames or color-matched frames. Short panel windows cost less than long panel windows, so pricing will be lower than listed in table above.



Call either number (they both go to the same office)

## 8' x 7' 3-Layer Planks Accents Woodtone CHI Doors, Long Panel Windows

Door	Description	Per Door	Subtotal	Openers,	Total Job
Model	Description	Pel Dool	(Price x 2)	Extras	Price
2347	2" thick, polystyrene insulation, r-value = 10.29	\$2,975	\$5,950	\$1,050	\$7,000
2348	2" thick, polyurethane insulation, r-value = 17.54	\$3,450	\$6,900	\$1,050	\$7,950
		-		Total Job Pri	ce ^





Cedar | Long Panel | Black Frames

Driftwood | Long Panel | Black Frames

Natural Oak | Short Panel

#### **Notes on Price Table Directly Above:**

Prices listed include 1 vertical column of tinted, obscure or clear glass. Other glass options are available. Model 2348 pricing includes double-pane insulated glass. Model 2347 pricing includes single-pane glass. Black window frames are available in all colors. Please specify if you want black frames or color-matched frames. Short panel windows cost less than long panel windows, so pricing will be lower than specified in table above.

#### For More Info, Design Options, Details, View the Brochure:

www.doorsdoneright.net/wp-content/uploads/2022/03/CHI-Contemporary-Collection.pdf

## To See What These Doors Look Like in Real Life, Visit:

www.doorsdoneright.net/installs

#### Questions about r-values? Visit:

www.doorsdoneright.net/r


### Interested in a different opener or adding one? Visit:

The last page of this catalog, or: www.doorsdoneright.net/new-garage-door-openers/



Planks and Skyline Flush GLASS







Call either number (they both go to the same office)

# **Clopay Avante AX Aluminum-and-Glass Garage Doors**

#### **Aluminum Frame Garage Doors with Glass Panels**

**Varies** 

Transform your home's appearance with the modern look of a glass and aluminum garage door. The Clopay® AVANTE™ collection gives you the opportunity to customize a new garage door for your home. Access the beauty of natural light during the day, and return home to a warm glow at night. Different window options allow you to choose the right degree of natural light for your home and privacy needs. You can even add a splash of color by choosing aluminum panels to match your favorite frame



# 8' x 7' Pricing On Clopay Avante AX Doors in Premium Colors\*

Door	Description	Per Door	Subt	total	Openers,	Total Job
Model	Description	Per Door	(Price	e x 2)	Extras	Price
AX	With 1/8" (single-pane) clear tempered glass	\$4,025	\$8,	050	\$1,050	\$9,100
AX	With 1/8" (single-pane) frosted tempered glass	\$5,075	\$10	,150	\$1,050	\$11,200
AX	With 1/2" (double-pane) clear tempered glass	\$5,525	\$11	,050	\$1,050	\$12,100
AX	With 1/2" (double-pane) frosted tempered glass	\$7,425	\$14	,850	\$1,050	\$15,900
*Premiu	*Premium colors are black anodized, bronze anodized, dark bronze anodized					ce ^

<sup>\*</sup>Premium colors are black anodized, bronze anodized, dark bronze anodized

#### Avante AX Doors in Premium Colors Sample Looks



**Black Anodized Bronze Anodized** Dark Bronze Anodized



Call either number (they both go to the same office)


## Clopay Avante AX Aluminum-and-Glass Garage Doors, Continued

# 8' x 7' Pricing On Clopay Avante AX Doors in Standard Colors\*

Description	Per Door	Subtotal	Openers,	Total Job
Description		(Price x 2)	Extras	Price
With 1/8" (single-pane) clear tempered glass	\$3,875	\$7,750	\$1,050	\$8,800
With 1/8" (single-pane) frosted tempered glass	\$4,925	\$9,850	\$1,050	\$10,900
With 1/2" (double-pane) clear tempered glass	\$5,350	\$10,700	\$1,050	\$11,750
With 1/2" (double-pane) frosted tempered glass	\$7,250	\$14,500	\$1,050	\$15,550
	With 1/8" (single-pane) frosted tempered glass With 1/2" (double-pane) clear tempered glass	With 1/8" (single-pane) clear tempered glass \$3,875  With 1/8" (single-pane) frosted tempered glass \$4,925  With 1/2" (double-pane) clear tempered glass \$5,350	DescriptionPer Door (Price x 2)With 1/8" (single-pane) clear tempered glass\$3,875\$7,750With 1/8" (single-pane) frosted tempered glass\$4,925\$9,850With 1/2" (double-pane) clear tempered glass\$5,350\$10,700	Description         Per Door         (Price x 2)         Extras           With 1/8" (single-pane) clear tempered glass         \$3,875         \$7,750         \$1,050           With 1/8" (single-pane) frosted tempered glass         \$4,925         \$9,850         \$1,050           With 1/2" (double-pane) clear tempered glass         \$5,350         \$10,700         \$1,050

<sup>\*</sup>Standard colors: clear aluminum anodized or painted white, bronze or chocolate Total Job Price

### Avante AX Doors in Standard Colors Sample Looks



White (Painted)

For more info: http://www.doorsdoneright.net/aluminum-and-glass-garage-doors/



Call either number (they both go to the same office)

# The Best Options in Openers. Prices Include Expert Installation.

	Littleda		Total Marie Control of the Control o	CHAMBERLAN	CHRIDERLIN
Brand	Liftmaster	Liftmaster	Liftmaster	Chamberlain	Chamberlain
Model	87504R	84505R	83650	B4505T	D2101C
Home Depot Price	<del>\$774</del>	<del>\$703</del> -	<del>\$610</del> -	<del>Varies</del>	<del>Varies</del>
Doors Done Right Fully Installed Price	\$745	\$675	\$595	\$495	\$435
If it was a car it would be a:	Tesla Model S	Lexus LS	Toyota Camry	Kia Optima	Barbie Car (:
Why we choose that car:	Feature-Rich, DC Motor, Advanced	Smooth, Durable, Excellent Quality	Great Mid-Range Value, Durable	Cost-Effective, OK Quality Level	Very Basic, Ok for Short- to Mid-Term
Our Quality Assessment	High Quality	High Quality	High Quality	Mid-Quality	Low-Mid Quality
Drive Type	Quiet Belt	Quiet Belt	Rugged Chain	Quiet Belt	Rugged Chain
Lighting Level	Corner-to-Corner Built-In LED	Built-In LED on 2 Sides	Takes 2 Bulbs Up to 100W Each	Takes 2 Bulbs Up to 100W Each	Takes 1 Bulb Up to 100W
Built-In myQ Phone App	<b>\</b>	~	<b>~</b>	<b>~</b>	
Lock Switch on Wall Button	<b>/</b>	~	<b>\</b>	~	
Built-In LED Lights	<b>~</b>	<b>✓</b>		i i	
Camera	<b>~</b>	<b>~</b>			
Battery Backup	<b>~</b>			į.	
Motion-Activated Lights	<b>\</b>			i i	
Timer-To-Close	>				
Motor Warranty	Lifetime	Lifetime	Lifetime	Lifetime	6 Year
Belt/Chain Warranty	Liftetime	Liftetime	1 Year	Liftetime	1 Year
Parts Warranty	5 Year	1 Year	1 Year	5 Year	1 Year
Accessory/Battery Warranty	1 Year	1 Year	1 Year	1 Year	1 Year
Install Labor Warranty	2-Year	2-Year	2-Year	2-Year	2-Year
Repair Labor Warranty (No-Cost Covered-Parts Replacement)	2-Year	2-Year	2-Year	None	None
Qty We Try To Stock Each Truck	2	2	2	1	1

All openers are priced with 2 handheld remote controls and 1 outside number pad.

## **Optional Extras**

Add an Extra or Subtract a Remote Control	+/- \$5	Add if your door requires a (nominal) 8' rail (Liftmaster)	\$60
Subtract an Outside Number Pad	- \$20	Add if your door requires a (nominal) 8' rail (Chamberlain)	\$80

All openers are priced with 2 handheld remote controls and 1 outside number pad. If you need more remotes, we'll sell you a maximum of 2 additional ones, with the purchase of an opener, at the price listed above. If you end up with more remotes or number pads than you want when purchasing openers from us, we'll "buy" them back from you at the prices listed above. Each opener must get at least 1 remote control. Subject to availability on truck.



Call either number (they both go to the same office)

## **Other Door Options**

These doors might not be our preferred doors in each category, but in many instances, a different door might make a lot of sense.

	Total Job Price = 2 Doors, Openers, Extras			
	Per Door	Total Job	Per Door	Total Job
Door Model	No	Price No	With	Price With
	Windows	Windows	Windows	Windows

#### **Steel Raised Panel Doors - Standard Colors**

1-Layer Steel Raised Panel Doors (Steel)				
Clopay Traditional Panel T50S (short) or T50L (long)	\$1,075	\$3,200	\$1,300	\$3,650
Amarr Lincoln 1000 - long or short panel	\$1,100	\$3,250	\$1,325	\$3,700
Amarr Heritage 1000 - heavy gauge - long or short panel	\$1,150	\$3,350	\$1,375	\$3,800
2-Layer Steel Raised Panel Doors (Steel + Insulation)				
Clopay Traditional Panel T52S (Short), T52L (Long) - R = 6.3	\$1,275	\$3,600	\$1,500	\$4,050
Amarr Lincoln 2000 - long or short panel - R = 6.64	\$1,275	\$3,600	\$1,550	\$4,150
Amarr Heritage 2000 - long, short panel (heavy gauge)	\$1,325	\$3,700	\$1,600	\$4,250
3-Layer Steel Raised Panel Doors (Steel + Insulation + Steel)				
CHI 2283 (short) or 4283 (long) - 2" Polystyrene - R = 9.65	\$1,475	\$4,000	\$1,750	\$4,550
Amarr Lincoln 3138 - 1-3/8" Polystyrene - R = 6.48	\$1,425	\$3,900	\$1,675	\$4,400
Amarr Heritage 3000 - 2" Polystyrene - R = 9.05	\$1,500	\$4,050	\$1,750	\$4,550
CHI 2216 (short), 4216 (long) - 2" Polyurethane - R = 17.19	\$1,725	\$4,500	\$2,075	\$5,200

3-Layer CHI Accents Woodtone Raised Panel Doors (Steel + Insulation + Steel)					
CHI 2283 (short) or 4283 (long) - 2" Polystyrene - R = 9.65	\$2,225	\$5,500	\$2,500	\$6,050	
CHI 2216 (short), 4216 (long) - 2" Polyurethane - R = 17.19	\$2,500	\$6,050	\$2,850	\$6,750	

## **Stamped Steel Carriage House Garage Doors - Standard Colors**

1-Layer (Steel) Stamped Steel Carriage House Doors					
Clopay GD5S (short), GD5L (long) Beadboard	\$1,200	\$3,450	\$1,500	\$4,050	
2-Layer (Steel + Insulation) Stamped Steel Carriage House Doors					
Clopay GD5SV (short), GD5LV (long) Beadboard - R = 6.3	\$1,325	\$3,700	\$1,625	\$4,300	
3-Layer (Steel + Insulation + Steel) Stamped Steel Carriage House Doors					
CHI 5283 (short), 5983 (long) - 2" Polystyrene - R = 9.65	\$1,625	\$4,300	\$1,925	\$4,900	
CHI 5216 (short), 5916 (long) - 2" Polyurethane - R = 16.55	\$1,900	\$4,850	\$2,300	\$5,650	

#### To See What These Doors Look Like in Real Life, Visit:

www.doorsdoneright.net/installs

# To See Subtle Design Differences in the Raised Panels Doors on This Page, Visit: www.doorsdoneright.net/panels

<sup>\*</sup>Prices on polyurethane doors w/ windows on this page include upgraded double-pane insulated glass:)